PLANT #: P-32
Sample Date: 2/17/20

Concrete Grade: S2M

MDOT No.:

Contractor:

Dates Test Represents:		2/18/2020	through	2/24/2020		
Agg. Class	Pit #	Source	Weight (SSD)	ft <sup>3</sup>	Specific Gravity	% Contribution
6AA	71-47	Presque Isle	1570	9.60	2.62	51.5
26A	71-47	Presque Isle	250	1.53	2.62	8.2
2NS	63-115	Ray Rd	1230	7.44	2.65	40.3
		Total Wt	3050	18.57		100.0

---- Verify this number is 100%

SUPERIOR MATERIALS

Superior Materials, LLC 30701 W. 10 Mile Rd. Suite 500 Farmington Hills, MI 48336

	I otal Wt	3050	18.57		100.0	< Verify this n	umber is 100%
Sieve	6AA	26	A	2NS	Cumulative % Passing	% Retained	Cumulative % Retained
2"	100.0	100	0.0	100.0	100.0	0.0	0.0
1.5"	100.0	100	0.0	100.0	100.0	0.0	0.0
1"	98.2	100	0.0	100.0	99.1	0.9	0.9
3/4"	82.2	100	0.0	100.0	90.8	8.2	9.2
1/2"	44.6	99.4		100.0	71.4	19.4	28.6
3/8"	25.0	78	.0	100.0	59.6	11.8	40.4
#4	4.2	14	.6	96.0	42.1	17.5	57.9
#8	2.4	5.	0	78.9	33.5	8.6	66.5
#16	2.0	3.	4	63.4	26.9	6.6	73.1
#30	1.8	3.2		48.5	20.7	6.1	79.3
#50	1.7	3.0		26.4	11.8	9.0	88.2
#100	1.6	2.	8	5.9	3.4	8.3	96.6
LBW	1.2	2.	3	1.0	1.2	2.2	98.8
	0					•	

\*Maximum % Retained must be above the 3/8" sieve.

\*Any two adjacent sieves must equal 10% except max.,

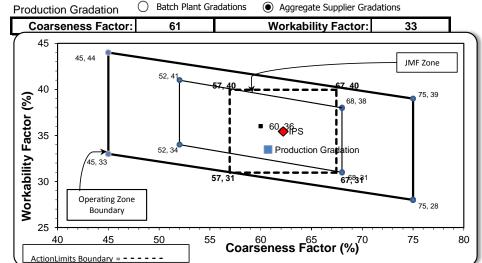
nom. max., #100 and #200 sieves.

\*% Retained must be at least 4% for each sieve except max.,

nom. max., #100 and #200 sieves.

\*% Retained must be at least 8% for the 1" sieve when

a 2" max. size (nom. Max. 1.5") aggregate is used.



Intial Production Sample (IPS)

Coars	eness Factor:	62	
Work	ability Factor:	35	
Sieve	Cumulative	%	Cumulative
Sieve	% Passing	Retained	% Retained
2"	100.0	0.0	0.0
1.5"	100.0	0.0	0.0
1"	100.0	0.0	0.0
3/4"	94.0	6.0	6.0
1/2"	70.2	23.7	29.8
3/8"	59.9	10.4	40.1
#4	42.7	17.2	57.3
#8	35.5	7.2	64.5
#16	28.4	7.0	71.6
#30	19.2	9.2	80.8
#50	8.9	10.3	91.1
#100	3.1	5.9	96.9
LBW	1.4	1.7	98.6

PREPARED BY: SM, LLC Technical Service Approved By

PLANT #: P-36 2/17/20 Sample Date:

S<sub>2</sub>M Concrete Grade:

Contractor:

Dates Test Represents:		2/18/2020	through	2/24/2020		
Agg. Class	Pit #	Source	Weight (SSD)	ft <sup>3</sup>	Specific Gravity	% Contribution
6AA	71-47	Presque Isle	1750	10.70	2.62	57.4
26A	71-47	Presque Isle	100	0.61	2.62	3.3
2NS	63-92	Grange Hall	1200	7.26	2.65	39.3
		T-4-1 14/4	2	40.57		4000

MDOT No.:

SUPERIOR
SUPERIOR MATERIALS

**Superior Materials, LLC** 30701 W. 10 Mile Rd. Suite 500 Farmington Hills, MI 48336

l otal Wt		3050	18.57		100.0	< Verify this n	umber is 100%
Sieve	6AA	26	A	2NS	Cumulative % Passing	% Retained	Cumulative % Retained
2"	100.0	100	0.0	100.0	100.0	0.0	0.0
1.5"	100.0	100	0.0	100.0	100.0	0.0	0.0
1"	97.9	100	0.0	100.0	98.8	1.2	1.2
3/4"	85.9	100	0.0	100.0	91.9	6.9	8.1
1/2"	51.2	99	.4	100.0	72.0	19.9	28.0
3/8"	26.9	78	.0	100.0	57.3	14.6	42.7
#4	4.4	14	.6	97.1	41.2	16.1	58.8
#8	2.0	5.	0	84.0	34.4	6.8	65.6
#16	1.6	3.	3.4		28.2	6.1	71.8
#30	1.6	3.	2	49.4	20.5	7.8	79.5
#50	1.6	3.	0	19.7	8.8	11.7	91.2
#100	1.4	2.	8	2.9	2.0	6.7	98.0
LBW	1.1	2.	3	0.3	0.8	1.2	99.2

\*Maximum % Retained must be above the 3/8" sieve.

\*Any two adjacent sieves must equal 10% except max.,

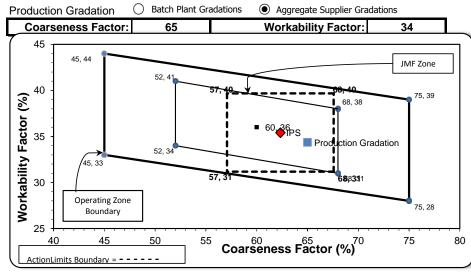
nom. max., #100 and #200 sieves.

\*% Retained must be at least 4% for each sieve except max.,

nom. max., #100 and #200 sieves.

\*% Retained must be at least 8% for the 1" sieve when

a 2" max. size (nom. Max. 1.5") aggregate is used.



Intial Production Sample (IPS)

Coars	eness Factor:	62	
Work	ability Factor:	35	
Sieve	Cumulative	%	Cumulative
Sieve	% Passing	Retained	% Retained
2"	100.0	0.0	0.0
1.5"	100.0	0.0	0.0
1"	99.1	0.9	0.9
3/4"	90.5	8.6	9.5
1/2"	69.8	20.7	30.2
3/8"	59.8	10.0	40.2
#4	42.2	17.6	57.8
#8	35.4	6.7	64.6
#16	28.8	6.7	71.2
#30	21.4	7.4	78.6
#50	8.8	12.6	91.2
#100	1.8	7.0	98.2
LBW	0.7	1.0	99.3

PREPARED BY: SM, LLC Technical Service

PLANT #: P-39 2/17/20 Sample Date:

S<sub>2</sub>M Concrete Grade:

Contractor:

MDOT No.:

Dates Test Represents:		2/18/2020	through	2/24/2020		
Agg. Class	Pit #	Source	Weight (SSD)	ft <sup>3</sup>	Specific Gravity	% Contribution
6AA	71-47	Presque Isle	1700	10.40	2.62	55.7
26A	71-47	Presque Isle	150	0.92	2.62	4.9
2NS	63-92	Grange Hall	1200	7.26	2.65	39.3
		Total Wt	3050	18.57		100.0

(	Verify	this	number	is	100%	
---	--------	------	--------	----	------	--

SUPER	RIOR

**Superior Materials, LLC** 30701 W. 10 Mile Rd. Suite 500 Farmington Hills, MI 48336

Total Wt		3050	18.57		100.0	< Verify this n	umber is 100%
Sieve	6AA	26/	4	2NS	Cumulative % Passing	% Retained	Cumulative % Retained
2"	100.0	100	.0	100.0	100.0	0.0	0.0
1.5"	100.0	100	.0	100.0	100.0	0.0	0.0
1"	99.2	100	.0	100.0	99.6	0.4	0.4
3/4"	87.5	100.0		100.0	93.0	6.5	7.0
1/2"	46.0	99.	99.4		69.9	23.2	30.1
3/8"	26.1	78.	0	100.0	57.7	12.1	42.3
#4	4.3	14.	6	97.1	41.3	16.4	58.7
#8	2.0	5.0	)	84.0	34.4	6.9	65.6
#16	1.7	3.4		69.1	28.3	6.1	71.7
#30	1.6	3.2		49.4	20.5	7.8	79.5
#50	1.5	3.0		19.7	8.7	11.8	91.3
#100	1.4	2.8		2.9	2.1	6.7	97.9
LBW	1.2	2.3	}	0.3	0.9	1.2	99.1

\*Maximum % Retained must be above the 3/8" sieve.

\*Any two adjacent sieves must equal 10% except max.,

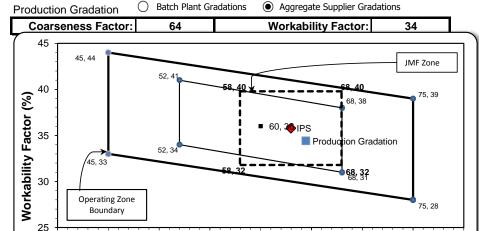
nom. max., #100 and #200 sieves.

\*% Retained must be at least 4% for each sieve except max.,

nom. max., #100 and #200 sieves.

\*% Retained must be at least 8% for the 1" sieve when

a 2" max. size (nom. Max. 1.5") aggregate is used.



Coarseness Factor (%) $^{70}$ 

75

80

Intial Production Sample (IPS)

Coars	eness Factor:	63	
Work	ability Factor:	36	
Sieve	Cumulative	%	Cumulative
Sieve	% Passing	Retained	% Retained
2"	100.0	0.0	0.0
1.5"	100.0	0.0	0.0
1"	100.0	0.0	0.0
3/4"	89.8	10.2	10.2
1/2"	70.7	19.1	29.3
3/8"	59.6	11.1	40.4
#4	43.2	16.4	56.8
#8	35.8	7.4	64.2
#16	29.2	6.6	70.8
#30	21.4	7.8	78.6
#50	9.8	11.6	90.2
#100	3.7	6.1	96.3
LBW	1.2	2.5	98.8

PREPARED BY: SM, LLC Technical Service

50

45

ActionLimits Boundary = - - - - -

PLANT #: P-02 2/17/20

Sample Date:

S<sub>2</sub>M Concrete Grade:

Contractor:

MDOT No.:

Dates Test F	Represents:	2/18/2020	through	2/24/2020		
Agg. Class	Pit #	Source	Weight (SSD)	ft <sup>3</sup>	Specific Gravity	% Contribution
6AA	71-47	Presque Isle	1750	10.70	2.62	57.4
26A	71-47	Presque Isle	0	0.00	2.62	0.0
2NS	63-115	Ray Rd	1300	7.86	2.65	42.6
		Total Wt	3050	18.57		100.0

SUPERIOR MATERIALS	

**Superior Materials, LLC** 30701 W. 10 Mile Rd. Suite 500 Farmington Hills, MI 48336

	Total Wt	3050	18.57		100.0	< Verify this n	umber is 100%
Sieve	6AA	26	6 <b>A</b>	2NS	Cumulative % Passing	% Retained	Cumulative % Retained
2"	100.0	10	0.0	100.0	100.0	0.0	0.0
1.5"	100.0	10	0.0	100.0	100.0	0.0	0.0
1"	97.9	10	0.0	100.0	98.8	1.2	1.2
3/4"	85.9	10	0.0	100.0	91.9	6.9	8.1
1/2"	51.2	99	9.4	100.0	72.0	19.9	28.0
3/8"	26.9	78	3.0	100.0	58.1	13.9	41.9
#4	4.4	14	1.6	96.0	43.4	14.6	56.6
#8	2.0	5	.0	78.9	34.8	8.7	65.2
#16	1.6	3	.4	63.4	27.9	6.8	72.1
#30	1.6	3	.2	48.5	21.6	6.4	78.4
#50	1.6	3	.0	26.4	12.2	9.4	87.8
#100	1.4	2	.8	5.9	3.3	8.9	96.7
LBW	1.1	2	.3	1.0	1.1	2.3	98.9

\*Maximum % Retained must be above the 3/8" sieve.

\*Any two adjacent sieves must equal 10% except max.,

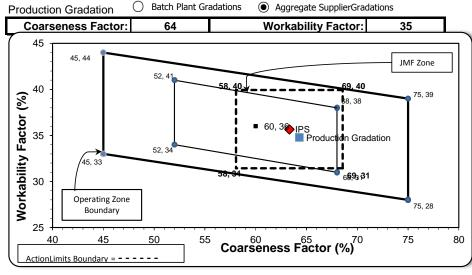
nom. max., #100 and #200 sieves.

\*% Retained must be at least 4% for each sieve except max.,

nom. max., #100 and #200 sieves.

\*% Retained must be at least 8% for the 1" sieve when

a 2" max. size (nom. Max. 1.5") aggregate is used.



Intial Production Sample (IPS)

Coars	eness Factor:	63	
Workability Factor:		36	
Sieve	Cumulative	%	Cumulative
Sieve	% Passing	Retained	% Retained
2"	100.0	0.0	0.0
1.5"	100.0	0.0	0.0
1"	100.0	0.0	0.0
3/4"	95.6	4.4	4.4
1/2"	73.1	22.6	26.9
3/8"	59.3	13.8	40.7
#4	42.8	16.5	57.2
#8	35.7	7.1	64.3
#16	28.9	6.8	71.1
#30	20.7	8.2	79.3
#50	9.9	10.8	90.1
#100	2.1	7.8	97.9
LBW	0.9	1.2	99.1

PREPARED BY: SM, LLC Technical Service