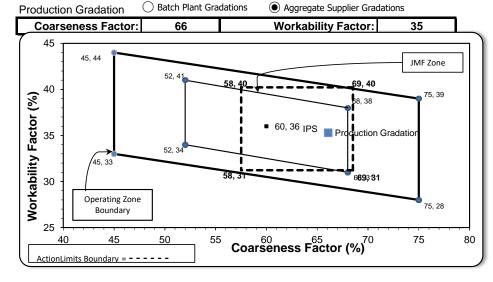
PLANT :	#:	P-102					Contractor:		
Sample Date	•:	2/7/22			Concrete Grade:	S2M			
Dates Test R	epresents:	2/8/2022	through	2/14/2022			MDOT No.:		
Agg. Class	Pit #	Source	Weight (SSD)	ft <sup>3</sup>	Specific Gravity	% Contribution			
6AA	58-003	Stoneco	1500	8.94	2.69	48.4			
26A	58-003	Stoneco	390	2.32	2.69	12.6			
2NS	63-114	Highland	1210	7.32	2.65	39.0			
		Total Wt	3100	18.58		100.0	< Verify this n	umber is 100%	_
Sieve	e	6AA	26	6A	2NS	Cumulative % Passing	% Retained	Cumulative % Retained	
2"	1	00.0	10	0.0	100.0	100.0	0.0	0.0	
1.5"	1	00.0	10	0.0	100.0	100.0	0.0	0.0	
1"	1	00.0	10	0.0	100.0	100.0	0.0	0.0	
3/4"	8	31.4	10	0.0	100.0	91.0	9.0	9.0	1
1/2"	2	14.3	98	3.9	100.0	72.9	18.1	27.1	
3/8"	1	9.2	70	).9	100.0	57.2	15.7	42.8	*N
#4		1.8	9	.3	99.6	40.9	16.3	59.1	*/
#8		1.0	3	.4	88.1	35.3	5.6	64.7	noi
#16		0.8	2	.1	70.9	28.3	7.0	71.7	*0
#30		0.6	1.	.8	49.5	19.8	8.5	80.2	no
#50		0.5	1.	.7	20.4	8.4	11.4	91.6	*0
#100		0.4	1.	.5	3.0	1.6	6.9	98.4	a 2
LBW		0.3	1.	.4	0.6	0.6	1.0	99.4	1



Superior Materials, LLC 30701 W. 10 Mile Rd. Suite 500 Farmington Hills, MI 48336

\*Maximum % Retained must be above the 3/8" sieve.
\*Any two adjacent sieves must equal 10% except max., nom. max., #100 and #200 sieves.
\*% Retained must be at least 4% for each sieve except max., nom. max., #100 and #200 sieves.
\*% Retained must be at least 8% for the 1" sieve when 12" max. size (nom. Max. 1.5") aggregate is used.



Intial Product	ion Sample (IPS	5)	-
Coars	seness Factor:	63	
Worl	ability Factor:	36	
Sieve	Cumulative	%	Cumulative
Sieve	% Passing	Retained	% Retained
2"	100.0	0.0	0.0
1.5"	100.0	0.0	0.0
1"	99.2	0.8	0.8
3/4"	90.9	8.3	9.1
1/2"	71.3	19.6	28.7
3/8"	59.5	11.8	40.5
#4	43.8	15.7	56.2
#8	35.7	8.1	64.3
#16	27.0	8.7	73.0
#30	18.6	8.4	81.4
#50	6.8	11.8	93.2
#100	1.4	5.4	98.6
LBW	0.6	0.8	99.4
LBW	0.6	0.8	99.4

PREPARED BY: SM, LLC Technical Service

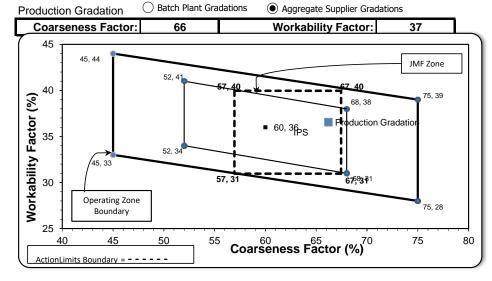
Approved By: Mart 1. Ball

PLANT #	<b>#:</b>	P-32					Contractor:		
Sample Date	:	2/7/22			Concrete Grade:	S2M			
Dates Test R	epresents:	2/8/2022	through	2/14/2022			MDOT No.:		
Agg. Class	Pit #	Source	Weight (SSD)	ft <sup>3</sup>	Specific	%			
					Gravity	Contribution			
6AA	71-47	Presque Isle	1520	9.30	2.62	49.8			
26A	71-47	Presque Isle	300	1.83	2.62	9.8			
2NS	95-013	Smelter Bay	1230	7.44	2.65	40.3			
		Total Wt	3050	18.57		100.0	< Verify this n	umber is 100%	
Sieve		6AA	26	A	2NS	Cumulative % Passing	% Retained	Cumulative % Retained	
2"	1	100.0	10	0.0	100.0	100.0	0.0	0.0	
1.5"	1	100.0	100	0.0	100.0	100.0	0.0	0.0	
1"	1	99.0	10	0.0	100.0	99.5	0.5	0.5	
3/4"		81.2	10	0.0	100.0	90.6	8.9	9.4	1
1/2"	:	34.4	97	.0	100.0	67.0	23.6	33.0	1
3/8"		17.9	88	9.9	100.0	58.0	9.0	42.0	*
#4		5.2	28	8.9	96.2	44.2	13.8	55.8	*
#8		3.8	8.	.7	83.8	36.5	7.7	63.5	no
#16		3.1	4.6		68.8	29.7	6.8	70.3	*(
#30		2.6	3.	.2	48.5	21.2	8.6	78.8	no
#50		2.2	2.	.9	23.4	10.8	10.4	89.2	*(
#100		1.9	2.	.7	6.8	4.0	6.9	96.0	aź
LBW		1.6	2.	.6	1.4	1.6	2.3	98.4	1



Superior Materials, LLC 30701 W. 10 Mile Rd. Suite 500 Farmington Hills, MI 48336

Maximum % Retained must be above the 3/8" sieve. Any two adjacent sieves must equal 10% except max., om. max., #100 and #200 sieves. % Retained must be at least 4% for each sieve except max., om. max., #100 and #200 sieves. % Retained must be at least 8% for the 1" sieve when 2" max. size (nom. Max. 1.5") aggregate is used.



Coarse	_		
	eness Factor:	62	
Worka	bility Factor:	35	
Sieve	Cumulative	%	Cumulative
Sieve	% Passing	Retained	% Retained
2"	100.0	0.0	0.0
1.5"	100.0	0.0	0.0
1"	100.0	0.0	0.0
3/4"	94.0	6.0	6.0
1/2"	70.2	23.7	29.8
3/8"	59.9	10.4	40.1
#4	42.7	17.2	57.3
#8	35.5	7.2	64.5
#16	28.4	7.0	71.6
#30	19.2	9.2	80.8
#50	8.9	10.3	91.1
#100	3.1	5.9	96.9
LBW	1.4	1.7	98.6

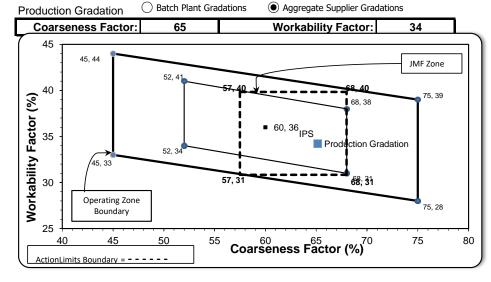
Approved By: Mart P. Ball

PLANT #	<b>#:</b>	P-35					Contractor:		
Sample Date	:	2/7/22			Concrete Grade:	S2M			
Dates Test R	epresents:	2/8/2022	through	2/14/2022			MDOT No.:		
Agg. Class	Pit #	Source	Weight (SSD)	ft <sup>3</sup>	Specific Gravity	% Contribution			
6AA	58-003	Stoneco	1500	8.94	2.69	48.4			
26A	58-003	Stoneco	400	2.38	2.69	12.9			
2NS	81-019	Pleasant Lake	1200	7.26	2.65	38.7			
		Total Wt	3100	18.58		100.0	< Verify this n	umber is 100%	_
Sieve		6AA	26	A	2NS	Cumulative % Passing	% Retained	Cumulative % Retained	
2"		100.0	100	0.0	100.0	100.0	0.0	0.0	
1.5"		100.0	100	0.0	100.0	100.0	0.0	0.0	
1"		100.0	10	0.0	100.0	100.0	0.0	0.0	
3/4"		81.4	10	0.0	100.0	91.0	9.0	9.0	
1/2"		44.3	98	8.9	100.0	72.9	18.1	27.1	
3/8"		19.2	70	).9	100.0	57.1	15.8	42.9	*
#4		1.8	9.	.3	97.7	39.9	17.3	60.1	*/
#8		1.0	3.	.4	86.0	34.2	5.7	65.8	no
#16		0.8	2.	.1	70.7	28.0	6.2	72.0	*0
#30		0.6	1.	.8	52.4	20.8	7.2	79.2	no
#50		0.5	1.	.7	22.0	9.0	11.8	91.0	*0
#100		0.4	1.	.5	4.5	2.1	6.8	97.9	a 2
LBW		0.3	1.	.4	1.7	1.0	1.1	99.0	1



Superior Materials, LLC 30701 W. 10 Mile Rd. Suite 500 Farmington Hills, MI 48336

Maximum % Retained must be above the 3/8" sieve. Any two adjacent sieves must equal 10% except max., om. max., #100 and #200 sieves. % Retained must be at least 4% for each sieve except max., om. max., #100 and #200 sieves. % Retained must be at least 8% for the 1" sieve when 2" max. size (nom. Max. 1.5") aggregate is used.



Coarseness Factor:           Workability Factor:           Sieve         Cumulative % Passing           2"         100.0           1.5"         100.0           1"         99.2           3/4"         90.9           1/2"         71.3		Cumulative % Retained 0.0
Sieve         Cumulative % Passing           2"         100.0           1.5"         100.0           1"         99.2           3/4"         90.9           1/2"         71.3	% Retained 0.0	% Retained
Sieve         % Passing           2"         100.0           1.5"         100.0           1"         99.2           3/4"         90.9           1/2"         71.3	Retained 0.0	% Retained
% Passing           2"         100.0           1.5"         100.0           1"         99.2           3/4"         90.9           1/2"         71.3	0.0	
1.5"         100.0           1"         99.2           3/4"         90.9           1/2"         71.3		0.0
1"         99.2           3/4"         90.9           1/2"         71.3	0.0	
3/4"         90.9           1/2"         71.3		0.0
1/2" 71.3	0.8	0.8
· · · · · · · · · · · · · · · · · · ·	8.3	9.1
	19.6	28.7
3/8" 59.4	11.9	40.6
#4 43.0	16.5	57.0
#8 35.3	7.6	64.7
#16 28.2	7.1	71.8
#30 21.6	6.6	78.4
#50 9.1	12.5	90.9
#100 1.7	7.4	98.3
LBW 1.1	0.6	98.9

PREPARED BY: SM, LLC Technical Service

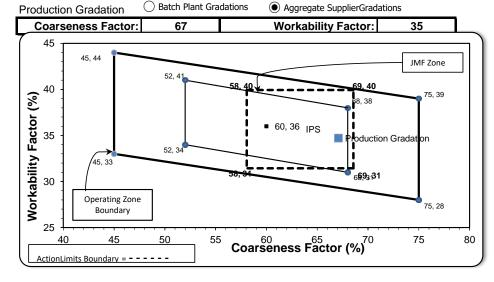
Approved By: Mart P. Ball

PLANT #	<b>#:</b>	P-02					Contractor:		
Sample Date	:	2/7/22			Concrete Grade:	S2M			
Dates Test R	epresents:	2/8/2022	through	2/14/2022			MDOT No.:		
Agg. Class	Pit #	Source	Weight (SSD)	ft <sup>3</sup>	Specific Gravity	% Contribution			
6AA	71-47	Presque Isle	1600	9.79	2.62	52.5			
26A	71-47	Presque Isle	200	1.22	2.62	6.6			
2NS	63-115	Ray Rd	1250	7.56	2.65	41.0			
		Total Wt	3050	18.57		100.0	< Verify this n	umber is 100%	_
Sieve		6AA	26	A	2NS	Cumulative % Passing	% Retained	Cumulative % Retained	
2"	1	100.0	10	0.0	100.0	100.0	0.0	0.0	
1.5"	1	100.0	10	0.0	100.0	100.0	0.0	0.0	
1"	1	98.1	10	0.0	100.0	99.0	1.0	1.0	1
3/4"		75.9	100	0.0	100.0	87.4	11.6	12.6	1
1/2"		35.9	97	.0	100.0	66.2	21.2	33.8	
3/8"		17.9	88	5.9	100.0	56.2	10.0	43.8	*
#4		4.2	28	5.9	96.4	43.6	12.6	56.4	*,
#8		2.2	8.	.7	80.5	34.7	8.9	65.3	no
#16		1.9	4.	.6	64.8	27.9	6.9	72.1	*(
#30		1.8	3.	2	47.1	20.5	7.4	79.5	no
#50		1.6	2.	9	23.5	10.7	9.8	89.3	*(
#100		1.5	2.		4.5	2.8	7.9	97.2	a 2
LBW		1.4	2.	.6	0.8	1.2	1.6	98.8	



Superior Materials, LLC 30701 W. 10 Mile Rd. Suite 500 Farmington Hills, MI 48336

Maximum % Retained must be above the 3/8" sieve. Any two adjacent sieves must equal 10% except max., om. max., #100 and #200 sieves. % Retained must be at least 4% for each sieve except max., om. max., #100 and #200 sieves. % Retained must be at least 8% for the 1" sieve when 2" max. size (nom. Max. 1.5") aggregate is used.



Intial Producti	on Sample (IPS	5)	•
Coars	eness Factor:	63	
Work	ability Factor:	36	
Sieve	Cumulative	%	Cumulative
Sieve	% Passing	Retained	% Retained
2"	100.0	0.0	0.0
1.5"	100.0	0.0	0.0
1"	100.0	0.0	0.0
3/4"	95.6	4.4	4.4
1/2"	73.1	22.6	26.9
3/8"	59.3	13.8	40.7
#4	42.8	16.5	57.2
#8	35.7	7.1	64.3
#16	28.9	6.8	71.1
#30	20.7	8.2	79.3
#50	9.9	10.8	90.1
#100	2.1	7.8	97.9
LBW	0.9	1.2	99.1

Approved By: Mart P. Ball