PLANT #: P-102

6AA

100.0

100.0

100.0

0.88

49.2

26.1

4.1

1.4

1.1

1.0

0.8

0.8

Sample Date:

Sieve

2"

1.5"

3/4"

1/2'

3/8'

#4

#8

#16

#30

#50

#100

Dates Test Represents:

8/16/21 S₂M Concrete Grade: 8/17/2021 8/23/2021

Cumulative

% Passing

100.0

100.0

100.0

93.8

73.7

60.8

41.7

33.3

25.5

17.7

9.1

2.5

2NS

100.0

100.0

100.0

100.0

100.0

100.0

99.2

83.0

63.5

43.8

21.9

5.2

				0,-0,-0		
Agg. Class	Pit #	Source	Weight (SSD)	ft ³	Specific Gravity	% Contribution
6AA	58-003	Stoneco	1600	9.53	2.69	51.6
26A	58-003	Stoneco	290	1.73	2.69	9.4
2NS	63-114	Highland	1210	7.32	2.65	39.0
		Total Wt	3100	18.58		100.0

26A

100.0

100.0

100.0

100.0

99.6

89.2

9.5

2.3

1.5

1.2

1.2

1.1

through

MDOT No.:

Cumulative

% Retained

0.0

0.0

0.0

6.2

26.3

39.2

58.3

66.7

74.5

82.3

90.9

97.5

---- Verify this number is 100%

Contractor:

% Retained

0.0

0.0

0.0

6.2

20.1

12.9

19.1

8.4

7.8

7.8

8.7

6.5

1.8

SUPERIOR MATERIALS

Superior Materials, LLC 30701 W. 10 Mile Rd. Suite 500

Farmington Hills, MI 48336

*Maximum % Retained must be above the 3/8" sieve.

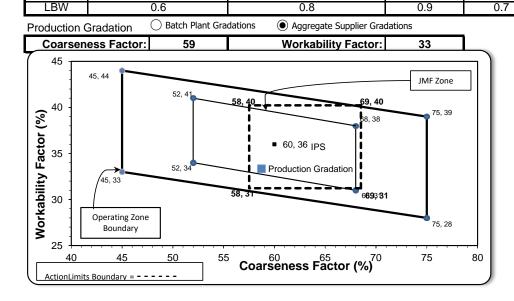
*Any two adjacent sieves must equal 10% except max.,

nom. max., #100 and #200 sieves.

*% Retained must be at least 4% for each sieve except max., nom. max., #100 and #200 sieves.

*% Retained must be at least 8% for the 1" sieve when

a 2" max. size (nom. Max. 1.5") aggregate is used



Intial Production Sample (IPS)

Coars	eness Factor:	63	
Work	ability Factor:	36	
Sieve	Cumulative	%	Cumulative
Sieve	% Passing	Retained	% Retained
2"	100.0	0.0	0.0
1.5"	100.0	0.0	0.0
1"	99.2	0.8	0.8
3/4"	90.9	8.3	9.1
1/2"	71.3	19.6	28.7
3/8"	59.5	11.8	40.5
#4	43.8	15.7	56.2
#8	35.7	8.1	64.3
#16	27.0	8.7	73.0
#30	18.6	8.4	81.4
#50	6.8	11.8	93.2
#100	1.4	5.4	98.6
LBW	0.6	0.8	99.4

PREPARED BY: SM, LLC Technical Service

PLANT #: P-20 Sample Date: 8/16/21

S₂M Concrete Grade:

Contractor:

Dates Test Represents: 8/17/2021 8/23/2021 through Specific % ft³ Agg. Class Pit# Weight (SSD) Source Gravity Contribution 6AA 71-47 Presque Isle 1700 10.40 2.62 55.7 26A 71-47 Presque Isle 100 0.61 2.62 3.3 2NS 63-92 Grange Hall 1250 7.56 2.65 41.0

MDOT No.:



Superior Materials, LLC 30701 W. 10 Mile Rd. Suite 500 Farmington Hills, MI 48336

	Total Wt	3050	18.57		100.0	< Verify this number is 100%	
Sieve	6AA	26	6 A	2NS	Cumulative % Passing	% Retained	Cumulative % Retained
2"	100.0	10	0.0	100.0	100.0	0.0	0.0
1.5"	100.0	10	0.0	100.0	100.0	0.0	0.0
1"	96.3	10	0.0	100.0	97.9	2.1	2.1
3/4"	79.0	10	0.0	100.0	88.3	9.6	11.7
1/2"	45.4	97	7.4	100.0	69.5	18.8	30.5
3/8"	26.0	90).7	100.0	58.4	11.0	41.6
#4	4.8	28	3.7	98.3	43.9	14.5	56.1
#8	2.4	8	.1	86.0	36.8	7.1	63.2
#16	2.0	3	.3	70.7	30.2	6.7	69.8
#30	1.8	2	.3	49.2	21.2	9.0	78.8
#50	1.7	2	.0	19.6	9.0	12.2	91.0
#100	1.6		.8	3.2	2.3	6.8	97.7
LBW	1.5	1	.6	0.4	1.1	1.2	98.9

*Maximum % Retained must be above the 3/8" sieve.

*Any two adjacent sieves must equal 10% except max.,

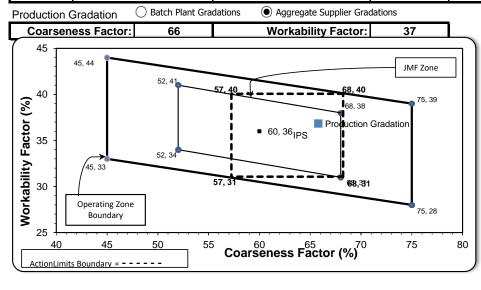
nom. max., #100 and #200 sieves.

*% Retained must be at least 4% for each sieve except max.,

nom. max., #100 and #200 sieves.

*% Retained must be at least 8% for the 1" sieve when

a 2" max. size (nom. Max. 1.5") aggregate is used.



Intial Production Sample (IPS)

Coars	eness Factor:	63	
Work	ability Factor:	36	
Sieve	Cumulative	%	Cumulative
Sieve	% Passing	Retained	% Retained
2"	100.0	0.0	0.0
1.5"	100.0	0.0	0.0
1"	100.0	0.0	0.0
3/4"	93.3	6.7	6.7
1/2"	70.6	22.6	29.4
3/8"	59.6	11.0	40.4
#4	43.9	15.7	56.1
#8	35.6	8.4	64.4
#16	28.4	7.2	71.6
#30	19.4	9.0	80.6
#50	7.5	11.9	92.5
#100	0.9	6.6	99.1
LBW	0.9	0.1	99.1

PREPARED BY: SM, LLC Technical Service

PLANT #: P-32
Sample Date: 8/16/21

Concrete Grade: S2M

Dates Test Represents: 8/17/2021 through 8/23/2021

Contractor:

Agg. Class	Pit#	Source	Weight (SSD)	ft ³	Specific Gravity	% Contribution
6AA	71-47	Presque Isle	1600	9.79	2.62	52.5
26A	71-47	Presque Isle	220	1.35	2.62	7.2
2NS	95-013	Smelter Bay	1230	7.44	2.65	40.3
		Total Wt	3050	18.57		100.0

MDOT No.:

<---- Verify this number is 100%

SUPERIOR MATERIALS

Superior Materials, LLC 30701 W. 10 Mile Rd. Suite 500 Farmington Hills, MI 48336

	i otai wt	3050	18.57		100.0	< Verify this n	umber is 100%
Sieve	6AA	26	A	2NS	Cumulative % Passing	% Retained	Cumulative % Retained
2"	100.0	100	0.0	100.0	100.0	0.0	0.0
1.5"	100.0	100	0.0	100.0	100.0	0.0	0.0
1"	96.2	100	0.0	100.0	98.0	2.0	2.0
3/4"	82.6	100	0.0	100.0	90.9	7.1	9.1
1/2"	46.2	98	.4	100.0	71.7	19.2	28.3
3/8"	25.5	88	.0	100.0	60.1	11.6	39.9
#4	4.1	20	.1	97.0	42.7	17.3	57.3
#8	1.9	6.	1	85.2	35.8	6.9	64.2
#16	1.6	3.	2	71.2	29.8	6.0	70.2
#30	1.5	2.	5	50.5	21.3	8.5	78.7
#50	1.5	2.	3	23.8	10.6	10.8	89.4
#100	1.4	2.	1	6.9	3.7	6.9	96.3
LBW	1.0	1.	7	0.9	1.0	2.7	99.0
	^		•				

*Maximum % Retained must be above the 3/8" sieve.

*Any two adjacent sieves must equal 10% except max.,

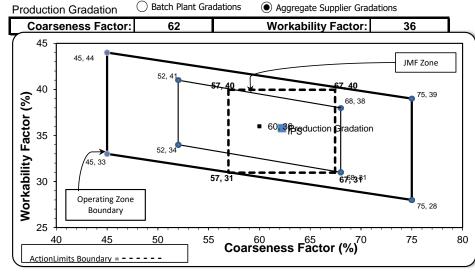
nom. max., #100 and #200 sieves.

*% Retained must be at least 4% for each sieve except max.,

nom. max., #100 and #200 sieves.

*% Retained must be at least 8% for the 1" sieve when

a 2" max. size (nom. Max. 1.5") aggregate is used.



Intial Production Sample (IPS)

Coars	eness Factor:	62	
Work	ability Factor:	35	
Sieve	Cumulative	%	Cumulative
Sieve	% Passing	Retained	% Retained
2"	100.0	0.0	0.0
1.5"	100.0	0.0	0.0
1"	100.0	0.0	0.0
3/4"	94.0	6.0	6.0
1/2"	70.2	23.7	29.8
3/8"	59.9	10.4	40.1
#4	42.7	17.2	57.3
#8	35.5	7.2	64.5
#16	28.4	7.0	71.6
#30	19.2	9.2	80.8
#50	8.9	10.3	91.1
#100	3.1	5.9	96.9
LBW	1.4	1.7	98.6

PREPARED BY: SM, LLC Technical Service Approved By

PLANT #: P-35 Sample Date: 8/16/21 S₂M

Concrete Grade: 8/23/2021

75, 28

80

75

MDOT No.:

Contractor:

Dates Test F	Represents:	8/17/2021	through	8/23/2021		
Agg. Class	Pit #	Source	Weight (SSD)	ft ³	Specific Gravity	% Contribution
6AA	58-003	Stoneco	1600	9.53	2.69	51.6
26A	58-003	Stoneco	300	1.79	2.69	9.7
2NS	81-093	Burmeister	1200	7.26	2.65	38.7
		Total Wt	3100	18 58		100.0

Verify this number is 100%

Superior Materials, LL	<u>.c</u>
30701 W. 10 Mile Rd.	
Suite 500	
Farmington Hills, MI 483	36

i Otai VVI		3100 10.30		100.0	< verily trils fi	uniber is 100%
Sieve	6AA	26A	2NS	Cumulative % Passing	% Retained	Cumulative % Retained
2"	100.0	100.0	100.0	100.0	0.0	0.0
1.5"	100.0	100.0	100.0	100.0	0.0	0.0
1"	100.0	100.0	100.0	100.0	0.0	0.0
3/4"	88.0	100.0	100.0	93.8	6.2	6.2
1/2"	49.2	99.6	100.0	73.7	20.1	26.3
3/8"	26.1	89.2	100.0	60.8	12.9	39.2
#4	4.1	9.5	99.2	41.4	19.4	58.6
#8	1.4	2.3	87.3	34.7	6.7	65.3
#16	1.1	1.5	71.6	28.4	6.3	71.6
#30	1.0	1.2	51.8	20.7	7.7	79.3
#50	0.8	1.2	19.4	8.0	12.6	92.0
#100	0.8	1.1	3.6	1.9	6.1	98.1
LBW	0.6	0.8	1.1	0.8	1.1	99.2

*Maximum % Retained must be above the 3/8" sieve.

*Any two adjacent sieves must equal 10% except max.,

nom. max., #100 and #200 sieves.

*% Retained must be at least 4% for each sieve except max.,

nom. max., #100 and #200 sieves.

*% Retained must be at least 8% for the 1" sieve when

a 2" max. size (nom. Max. 1.5") aggregate is used.

 Batch Plant Gradations Aggregate Supplier Gradations **Production Gradation Coarseness Factor:** 60 **Workability Factor:** 35 JMF Zone 75. 39 Workability Factor (%) ■ 60, 36 IPS ■ Production Gradation 52, 34

Coarseness Factor (%) 70

Intial Production Sample (IPS)

Coarseness Factor:		63	
Work	Workability Factor:		
Sieve	Cumulative	%	Cumulative
Sieve	% Passing	Retained	% Retained
2"	100.0	0.0	0.0
1.5"	100.0	0.0	0.0
1"	99.2	0.8	0.8
3/4"	90.9	8.3	9.1
1/2"	71.3	19.6	28.7
3/8"	59.4	11.9	40.6
#4	43.0	16.5	57.0
#8	35.3	7.6	64.7
#16	28.2	7.1	71.8
#30	21.6	6.6	78.4
#50	9.1	12.5	90.9
#100	1.7	7.4	98.3
LBW	1.1	0.6	98.9

PREPARED BY: SM, LLC Technical Service

50

Operating Zone

Boundary

45

ActionLimits Boundary = - - - - -

Approved By:

6AA

1.5

1.5

Sieve

#50

#100

PLANT #: P-O2 Contra

Sample Date: 8/16/21 Concrete Grade: S2M

26A

2.3

2.1

Sample Date: 8/16/21 Concrete Grade: S2M

Dates Test Represents: 8/17/2021 through 8/23/2021

20100 10011	100.000		un o a g	0,20,202.		
Agg. Class	Pit #	Source	Weight (SSD)	ft ³	Specific Gravity	% Contribution
6AA	71-47	Presque Isle	1600	9.79	2.62	52.5
26A	71-47	Presque Isle	200	1.22	2.62	6.6
2NS	63-115	Ray Rd	1250	7.56	2.65	41.0
		Total Wt	3050	18.57		100.0

Contractor:

Cumulative

88.2

96.5

99.0

MDOT No.:

2.5 .6 .0

Cumulative

11.8

3.5

2NS

26.6

6.4

---- Verify this number is 100%

SUPERIO	
Superior Materials	. LLC

Superior Materials, LLC 30701 W. 10 Mile Rd. Suite 500 Farmington Hills, MI 48336

0.010	2			% Passing	701101011100	% Retained
2"	100.0	100.0	100.0	100.0	0.0	0.0
1.5"	100.0	100.0	100.0	100.0	0.0	0.0
1"	96.4	100.0	100.0	98.1	1.9	1.9
3/4"	75.2	100.0	100.0	87.0	11.1	13.0
1/2"	40.3	98.4	100.0	68.6	18.4	31.4
3/8"	24.0	88.0	100.0	59.3	9.2	40.7
#4	4.6	20.1	95.6	42.9	16.4	57.1
#8	2.0	6.1	79.3	33.9	9.0	66.1
#16	1.7	3.2	63.9	27.3	6.7	72.7
#30	1.6	2.5	48.5	20.9	6.4	79.1

*Maximum % Retained must be above the 3/8" sieve.

*Any two adjacent sieves must equal 10% except max.,

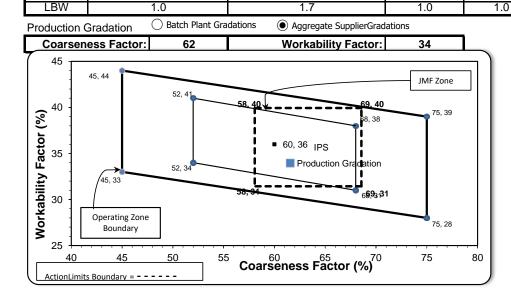
nom. max., #100 and #200 sieves.

*% Retained must be at least 4% for each sieve except max.,

nom. max., #100 and #200 sieves.

*% Retained must be at least 8% for the 1" sieve when

a 2" max. size (nom. Max. 1.5") aggregate is used.



Intial Production Sample (IPS)

9.0

8.3

2.5

Coarseness Factor:		63	
Work	Workability Factor:		
Sieve	Cumulative	%	Cumulative
Sieve	% Passing	Retained	% Retained
2"	100.0	0.0	0.0
1.5"	100.0	0.0	0.0
1"	100.0	0.0	0.0
3/4"	95.6	4.4	4.4
1/2"	73.1	22.6	26.9
3/8"	59.3	13.8	40.7
#4	42.8	16.5	57.2
#8	35.7	7.1	64.3
#16	28.9	6.8	71.1
#30	20.7	8.2	79.3
#50	9.9	10.8	90.1
#100	2.1	7.8	97.9
LBW	0.9	1.2	99.1

PREPARED BY: SM, LLC Technical Service

Approved By